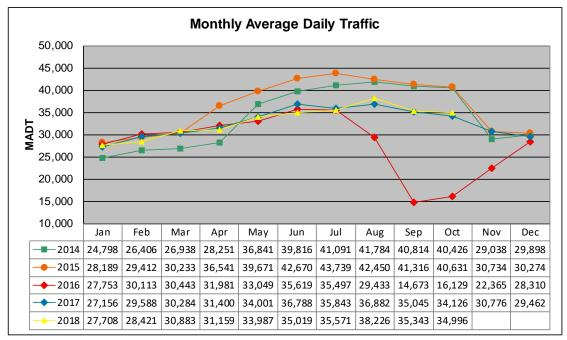
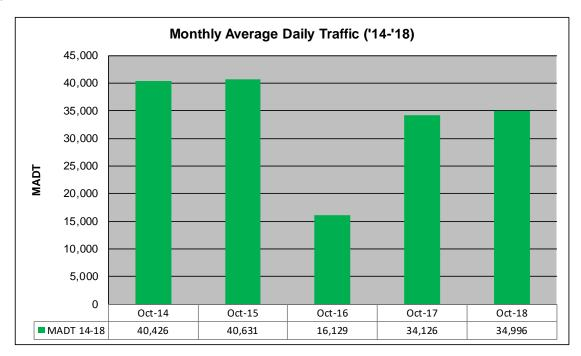
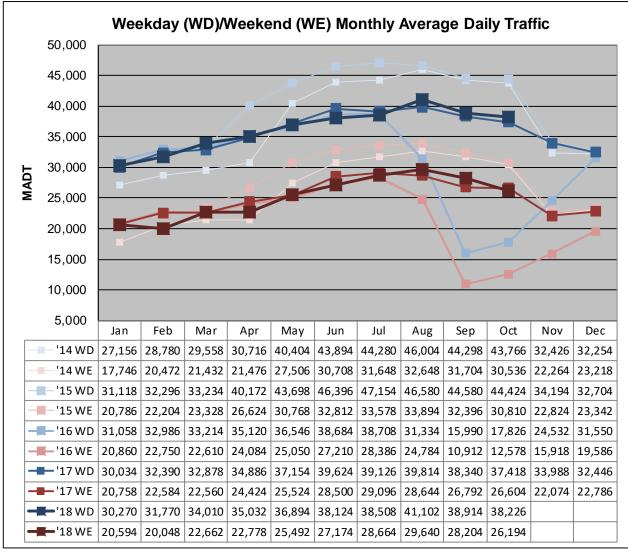
MONTHLY REPORT, STATION NO. 38 (WIM) OCTOBER 2018

Weekday (M-F) MADT: 38,226		Weekend (Sa-Su) MADT: 26,194	
Volume: 1,084,866		MADT: 34,996	
Ref Post: 001+00.053	True Mile: 1.053		Sequence No. 9823
Location: SW	/ OF MSAS149 (GARFIELD AVI	E) IN DULUTH
Functiona	al Class: Urban P	rincipal Arterial	- Interstate
County: St Louis			Closest City: Duluth
Route: I-535	Route Direction: N/S		Lanes: 4
Station Meas	surement: VOLU	ME/SPEED/CL	ASS/WEIGHT



Note: Decrease in traffic August to November 2016 due to construction on I-535... Increase in traffic May to September 2014 and April to October 2015 due to detour from I-35





Note: 'Weekday' defined as Monday-Friday, 'Weekend' defined as Saturday-Sunday

