View Vehicles Report, WIM #037


Dates: 10/01/2018 - 10/31/2018

Classes: 4-14

GVW Above: 150 kips; GVW Below: 500 kips; Steer Above: 5 kips; Speed Above: 25 mph

Hour Range: 0-23

Minnesota Department of Transportation Office of Transportation System Management Generated by BullReporter





Thumbnail Photo Not Available

Vehicle Data

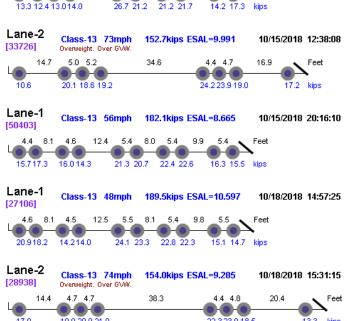















Thumbnail Vehicle Data Lane-1 Class-13 53mph 193.5kips ESAL=9.106 Overweight. Over GVW. 10/22/2018 13:09:02 Photo Not Available [50945] 4.6 13.3 4.5 4.6 14.1 Feet 5.1 L 14.3 4.6 4.6 34.1 16.6 18.4 21.3 20.5 20.9 20.3 21.4 15.416.410.8 Lane-1 Class-13 49mph Overweight, Over GVW. 217.8kips ESAL=9.598 10/22/2018 17:23:27 Photo Not Available 5.1 4.6 4.6 11.8 6.3 5.4 8.0 5.5 9.8 5.4 5.4 Feet 18.3 21.6 19.0 22.4 18.2 16.0 16.2 16.2 16.2 17.7 17.6 18.2 kips Lane-1 Photo Not Available Class-13 62mph 158.8kips ESAL=3.623 10/25/2018 10:52:54 [32089] Overweight, Over GVW. 4.8 4.7 11.1 4.5 4.6 14.2 4.8 14.5 4.8 4.6 36.3 Lane-1 Class-13 53mph 158.4kips ESAL=9.216 Overweight. Over GVW. 10/31/2018 16:14:37 Photo Not Available [5555] 4.5 4.6 5.4 8.1 5.4 8.3 Feet 19.719.017.8 19.5 19.9 21.0 19.7 21.8 kips Lane-1 Class-13 62mph 151.4kips ESAL=4.026 Overweight. Over GVW. 10/31/2018 18:21:43 Photo Not Available [10884] 4.2 13.9 5.0 5.1 4.5 12.5 4.6 18.816.0 14.3 kips 12.212.7 14.3 14.1 13.9 17.1 18.1 Lane-1 Photo Not Available Class-13 44mph 181.5kips ESAL=10.035 10/31/2018 18:33:03 15.4 5.4 8.0 5.4 10.2 5.6 Feet 20.5 18.5 27.8 26.4 13.0 12.0 kips